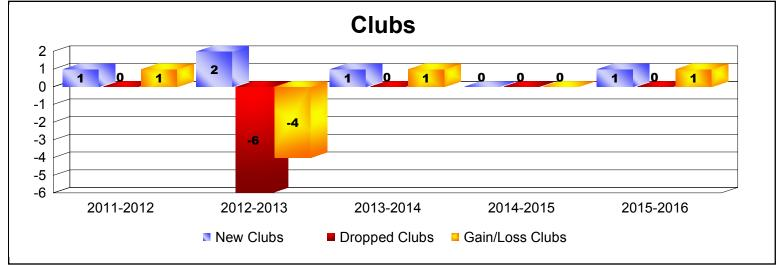
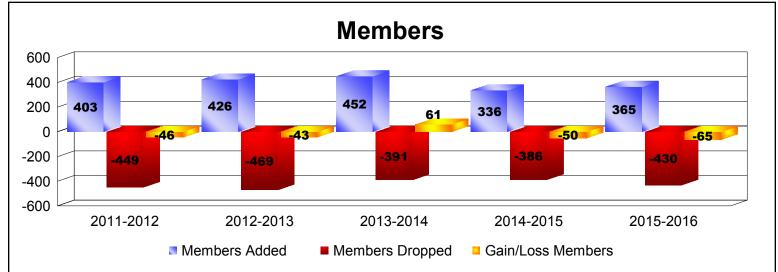
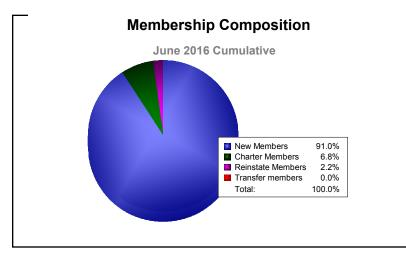
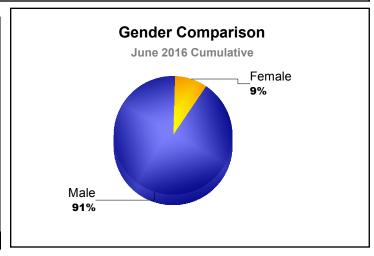
District 355 B3 As of June 2016 Cumulative

Year	New Clubs	Dropped Clubs	Gain/ Loss Clubs	New Members	Charter Members	Reinstate Members	Transfer Members	Total Member Added	Total Members Dropped	Gain/ Loss Members
2011-2012	1	0	1	352	37	11	3	403	-449	-46
2012-2013	2	-6	-4	333	73	18	2	426	-469	-43
2013-2014	1	0	1	400	41	7	4	452	-391	61
2014-2015	0	0	0	318	1	14	3	336	-386	-50
2015-2016	1	0	1	332	25	8	0	365	-430	-65
Average	1	-1	0	347	35	12	2	396	-425	-29









MBR0065 Page 1 of 1 9/15/2016 10:44:01AM